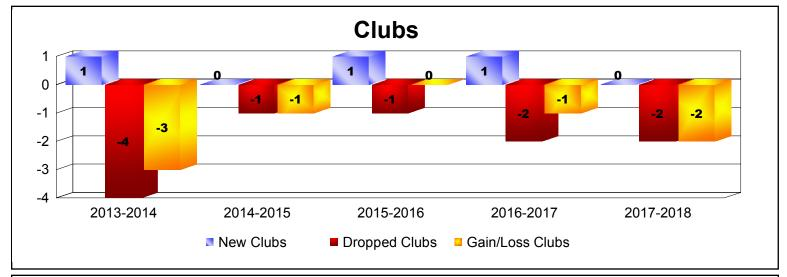
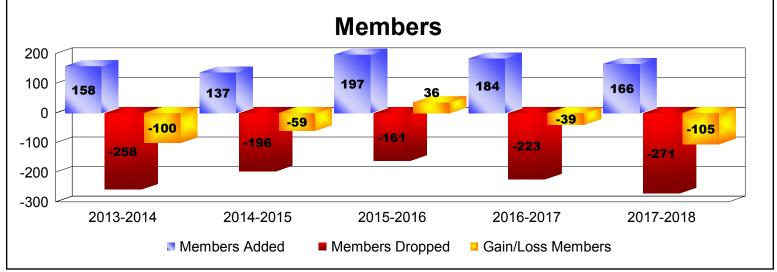
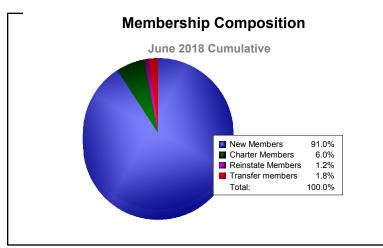
District 14 A

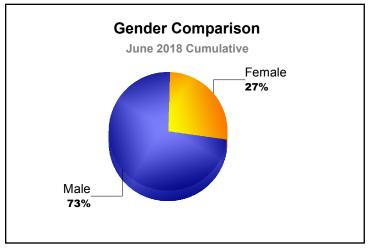
As of June 2018 Cumulative

Year	New Clubs	Dropped Clubs	Gain/ Loss Clubs	New Members	Charter Members	Reinstate Members	Transfer Members	Total Member Added	Total Members Dropped	Gain/ Loss Members
2013-2014	1	-4	-3	97	47	9	5	158	-258	-100
2014-2015	0	-1	-1	108	3	18	8	137	-196	-59
2015-2016	1	-1	0	156	33	4	4	197	-161	36
2016-2017	1	-2	-1	138	33	5	8	184	-223	-39
2017-2018	0	-2	-2	151	10	2	3	166	-271	-105
Average	1	-2	-1	130	25	8	6	168	-222	-53









MBR0065 Page 1 of 1 8/27/2018 9:21:07AM